## Cosmic web analysis and information theory some recent results

#### Florent Leclercq

Institute of Cosmology and Gravitation, University of Portsmouth



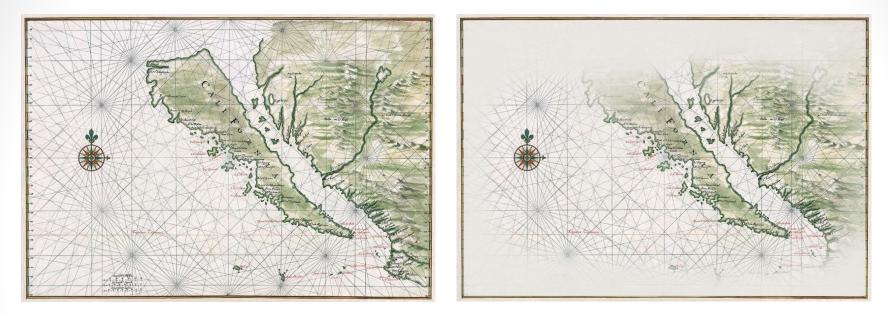


January 13th, 2016

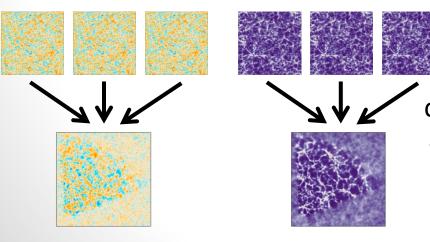
In collaboration with:

Jens Jasche (ExC Universe, Garching), Guilhem Lavaux (IAP), Will Percival (ICG), Benjamin Wandelt (IAP/U. Illinois)

## Uncertainty quantification



Uncertainty quantification is crucial!



Can we propagate uncertainty quantification to cosmic web analysis? Yes, and this is what yields a connection with information theory!

### Cosmic web classification procedures

void, sheet, filament, cluster?

• The **T-web**:

uses the sign of  $\mu_1, \mu_2, \mu_3$ : eigenvalues of the tidal field tensor, Hessian of the gravitational potential:  $T_{ij}(\mathbf{x}) = \partial_i \partial_j \Phi(\mathbf{x})$ 

Hahn et al. 2007, arXiv:astro-ph/0610280

## T-web structures inferred by BORG

400 400 300 300  $[\text{W}^{\text{Jot}}]_{\text{M}}$  200  $-x \; [Mpc/h]$ 200 100 1000 0 woids sheets 100 200 300 100 200 300 400 500 0 400 500500400 400 300 300  $-x \left[ \mathrm{Mpc}/h \right]$ -x [Mpc/h]200 100 1000 0

clusters

0

100

200

 $z \; [Mpc/h]$ 

300

**Final conditions** 

500

FL, Jasche & Wandelt 2015, arXiv:1502.02690

filaments

0

100

300

200

 $z \; [Mpc/h]$ 

400

500

1.0

0.9

0.8

0.7

0.6

0.5

0.4

0.2

0.1

0.0

1.0 0.9

0.8

0.7

0.6

0.5

0.4

0.3

0.2

0.1


0.0

500

400

## T-web structures inferred by BORG

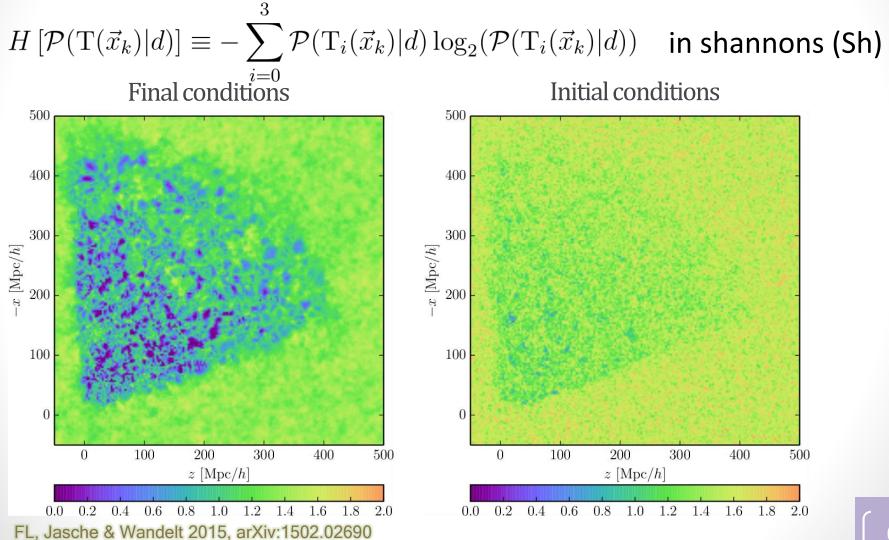




FL, Jasche & Wandelt 2015, arXiv:1502.02690

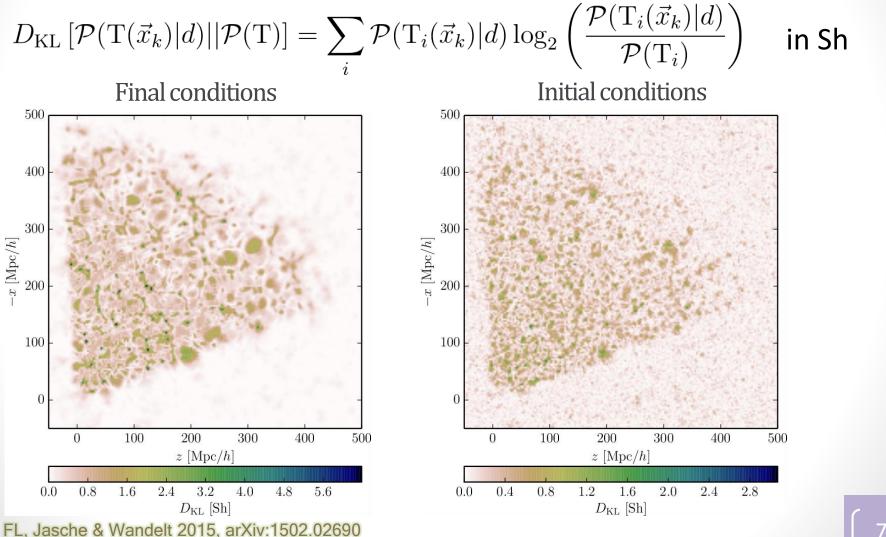
## What is the information content of these maps?

Shannon entropy



#### How much did the data surprise us?

information gain a.k.a. relative entropy or Kullback-Leibler divergence posterior/prior



#### A decision rule for structure classification

• Space of "input features":

 $\{T_0 = void, T_1 = sheet, T_2 = filament, T_3 = cluster\}$ 

• Space of "actions":

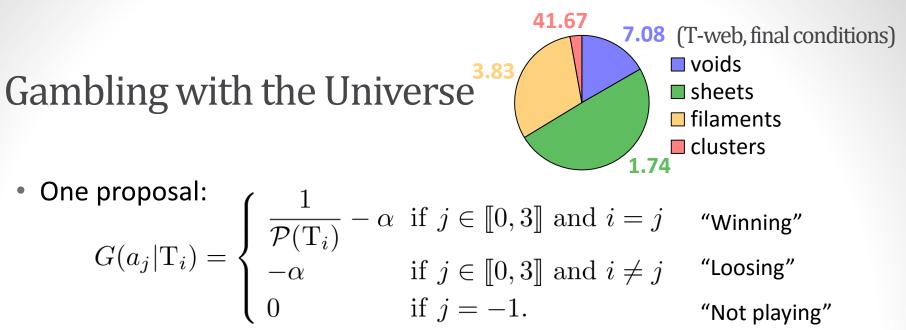
 $\{a_0 = \text{``decide void''}, a_1 = \text{``decide sheet''}, a_2 = \text{``decide filament''}, a_3 = \text{``decide cluster''}, a_{-1} = \text{``do not decide''} \}$ 

A problem of **Bayesian decision theory**: one should take the action that maximizes the utility 3

$$U(a_j(\vec{x}_k)|d) = \sum_{i=0}^{3} G(a_j|\mathbf{T}_i) \mathcal{P}(\mathbf{T}_i(\vec{x}_k)|d)$$

How to write down the gain functions?

FL, Jasche & Wandelt 2015, arXiv:1503.00730



Without data, the expected utility is

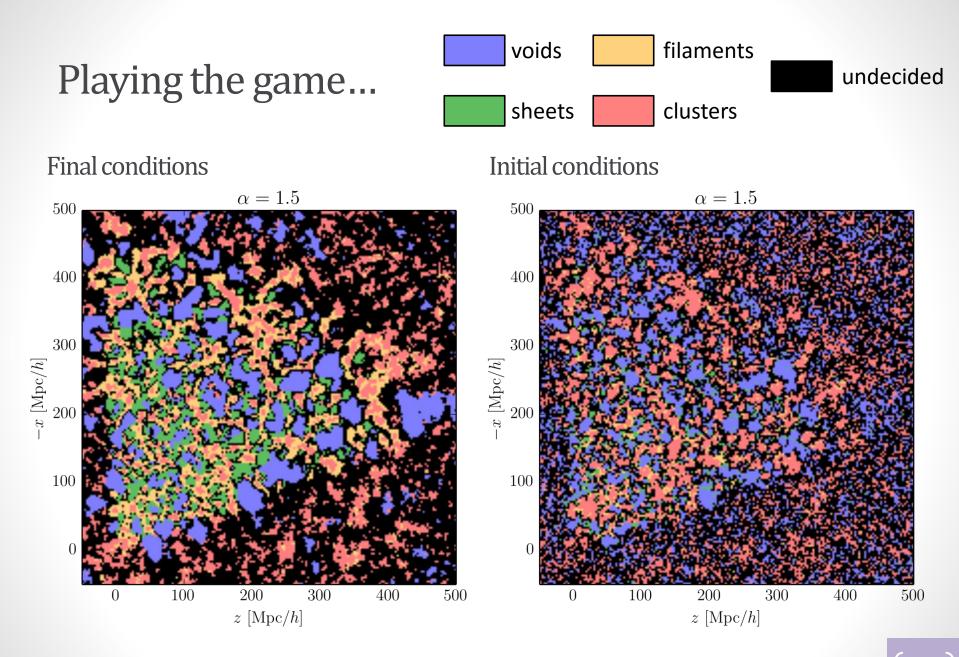
"Playing the game" "Not playing the game"

• With  $\alpha = 1$ , it's a *fair game*  $\implies$  always play  $\implies$  "speculative map" of the LSS

 $U(a_{-1}) = 0$ 

• Values  $\alpha > 1$  represent an *aversion for risk* increasingly "conservative maps" of the LSS

 $U(a_j) = 1 - \alpha \quad \text{if } j \neq 1$ 



FL, Jasche & Wandelt 2015, arXiv:1503.00730

## Cosmic web classification procedures

void, sheet, filament, cluster?

• The T-web:

uses the sign of  $\mu_1, \mu_2, \mu_3$ : eigenvalues of the tidal field tensor, Hessian of the gravitational potential:  $T_{ij}(\mathbf{x}) = \partial_i \partial_j \Phi(\mathbf{x})$ 

Hahn et al. 2007, arXiv:astro-ph/0610280

• DIVA:

uses the sign of  $\lambda_1, \lambda_2, \lambda_3$ : eigenvalues of the shear of the Lagrangian displacement field:  $R_{\ell m}(\mathbf{q}) = \partial_m \Psi_\ell(\mathbf{q})$ 

Lavaux & Wandelt 2010, arXiv:0906.4101

• ORIGAMI :

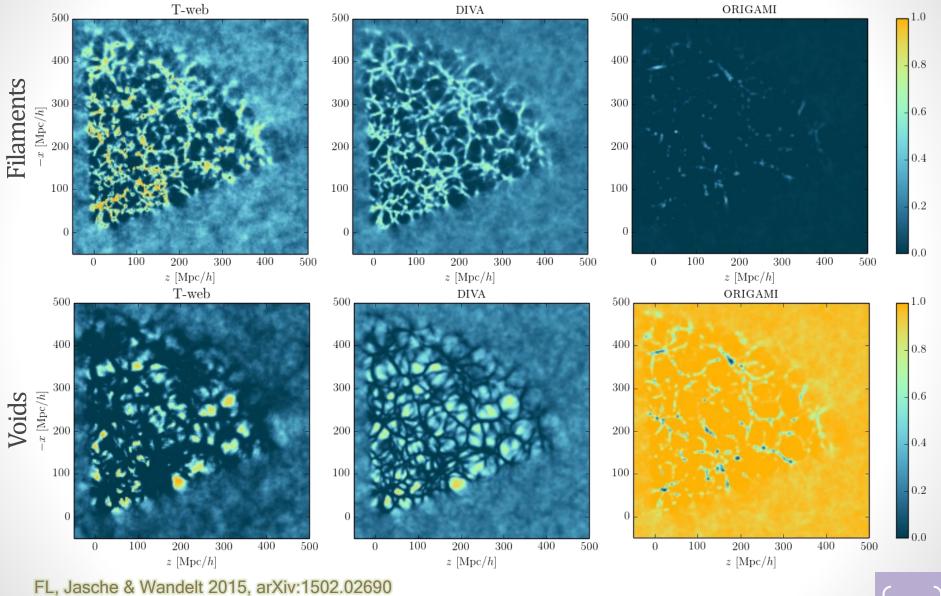
uses the dark matter "phase-space sheet" (number of orthogonal axes along which there is shell-crossing)

Falck, Neyrinck & Szalay 2012, arXiv:1201.2353

Lagrangian classifiers

now usable in real data!

### **Comparing classifiers**

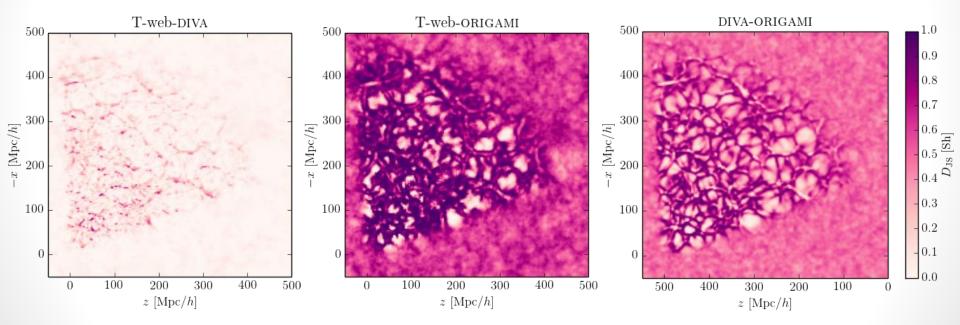


FL, Jasche, Lavaux & Wandelt 2016, arXiv:1601.00093

### How similar are different classifications?

Jensen-Shannon divergence

$$D_{\rm JS}[\mathcal{P}:\mathcal{Q}] \equiv \frac{1}{2} D_{\rm KL} \left[ \mathcal{P} || \frac{\mathcal{P} + \mathcal{Q}}{2} \right] + \frac{1}{2} D_{\rm KL} \left[ \mathcal{Q} || \frac{\mathcal{P} + \mathcal{Q}}{2} \right]$$



(more about the Jensen-Shannon divergence later)

#### Which is the best classifier?

- Can we extend the decision problem to the space of classifiers?
- As before, the idea is to maximize a utility function

 $U(\xi) = \langle U(d, \mathbf{T}, \xi) \rangle_{\mathcal{P}(d, \mathbf{T}|\xi)}$ 

 An important notion: the mutual information between two random variables

$$I[X:Y] \equiv D_{\mathrm{KL}}[\mathcal{P}(x,y)||\mathcal{P}(x)\mathcal{P}(y)]$$
$$= \sum_{x \in \mathcal{X}, y \in \mathcal{Y}} \mathcal{P}(x,y) \log_2\left(\frac{\mathcal{P}(x,y)}{\mathcal{P}(x)\mathcal{P}(y)}\right)$$

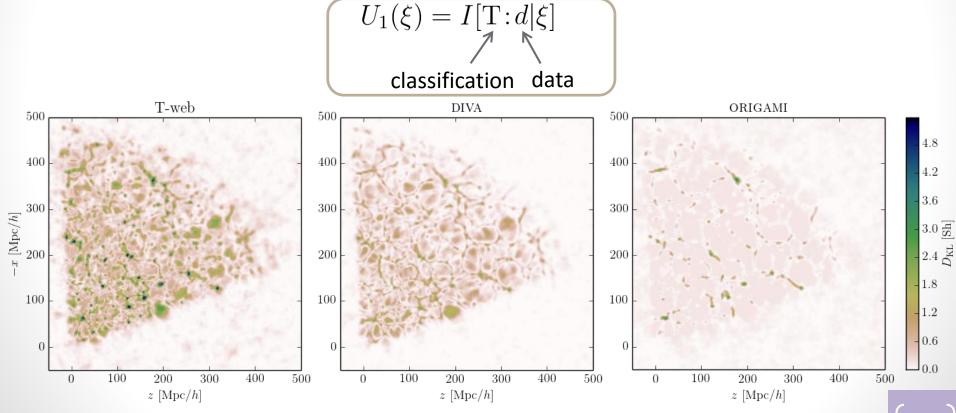
• Property:  $I[X:Y] = \langle D_{\mathrm{KL}}[\mathcal{P}(x|y)||\mathcal{P}(x)] \rangle_{\mathcal{P}(Y)}$ 

Mutual information is the expectation of the Kullback-Leibler divergence of the conditional from the unconditional distribution.

FL, Lavaux, Jasche & Wandelt, in prep.

## 1. Utility for parameter inference: cosmic web analysis

• In analogy with the formalism of Bayesian experimental design: maximize the expected information gain for cosmic web maps  $U_1(d,\xi)(\vec{x}_k) = D_{\mathrm{KL}} \left[\mathcal{P}(\mathrm{T}(\vec{x}_k)|d,\xi)||\mathcal{P}(\mathrm{T}|\xi)\right]$ 



FL, Lavaux, Jasche & Wandelt, in prep.

## 2. Utility for model selection: dark energy equation of state

- For example, consider three dark energy models with w = -0.9, w = -1, w = -1.1
- The Jensen-Shannon divergence between posterior predictive distributions can be used as an approximate predictor for the change in the Bayes factor

Vanlier et al. 2014, BMC Syst Biol 8, 20 (2014)

• In analogy:  $U_2(d,\xi)(\vec{x}_k) = D_{\mathrm{JS}}\left[\mathcal{P}(\mathrm{T}(\vec{x}_k)|d,\mathcal{M}_1):\mathcal{P}(\mathrm{T}(\vec{x}_k)|d,\mathcal{M}_2)|\xi\right]$ 

$$\mathcal{R}(d) \equiv \frac{\mathcal{P}(\mathrm{T}(\vec{x_k})|d, \mathcal{M}_1) + \mathcal{P}(\mathrm{T}(\vec{x_k})|d, \mathcal{M}_2)}{2}$$

FL, Lavaux, Jasche & Wandelt, in prep.

# **3. Utility for prediction of new data:** galaxy colors

• Maximize the expected information gain for some new quantity  $U_3(d, T, \xi) = D_{\text{KL}} \left[ \mathcal{P}(c|d, T, \xi) || \mathcal{P}(c|\xi) \right]$ 

$$U_3(\xi) = I[c:T|\xi]$$
  
predicted data classification

### 3. Utility for prediction of new data: galaxy colors

How to compute the information gain? •

р

child1 entropy:  

$$H = -\frac{10}{11}\log_2\left(\frac{10}{11}\right) - \frac{1}{11}\log_2\left(\frac{1}{11}\right) = 0.4395$$
child2 entropy:  

$$H = -\frac{8}{9}\log_2\left(\frac{8}{9}\right) - \frac{1}{9}\log_2\left(\frac{1}{9}\right) = 0.5033$$
parent entropy:  

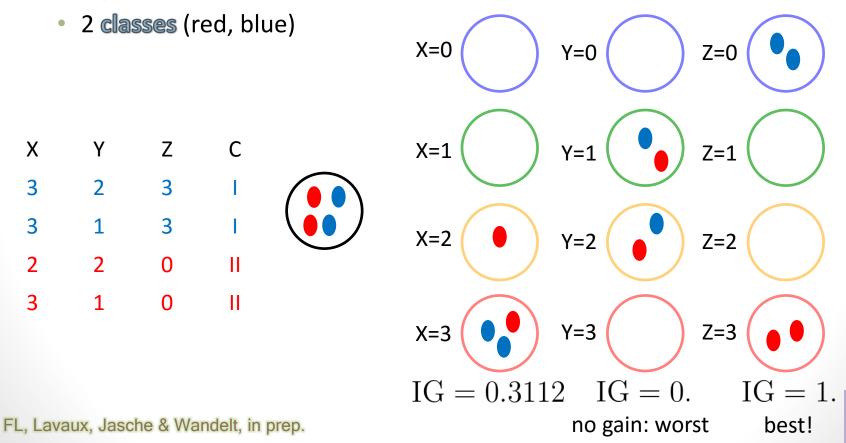
$$H = -\frac{8}{20}\log_2\left(\frac{8}{20}\right) - \frac{12}{20}\log_2\left(\frac{12}{20}\right) = 0.9709$$
weighted average entropy of children:  

$$\frac{11}{20} \times 0.4395 + \frac{9}{20} \times 0.5033 = 0.4682$$

information gain for this split: 0.9709 - 0.4682 = 0.5027 Sh

# **3. Utility for prediction of new data:** galaxy colors

- A supervised machine learning problem!
  - 3 features = classifications (T-web, DIVA, ORIGAMI) with
  - 4 possible values (void, sheet, filament, cluster)



#### Conclusions

- Thanks to BORG, the cosmic web can be described using various classifiers
- Probabilistic analysis of the cosmic web yields a data-supported connection between cosmology and information theory
- Decision theory offers a framework to classify structures in the presence of uncertainty
   FL, Jasche & Wandelt 2015, arXiv:1503.00730
- It is now possible to use Lagrangian classifiers with real data! FL, Jasche, Lavaux & Wandelt 2016, arXiv:1601.00093
- The decision problem can be extended to the space of classifiers, with utility functions depending on the desired use (Some numerical results for classifier utilities in the upcoming paper)